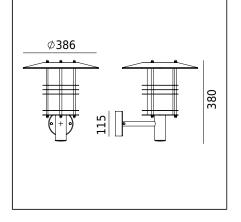


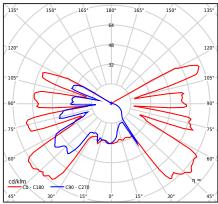
STOCKHOLM 286 C

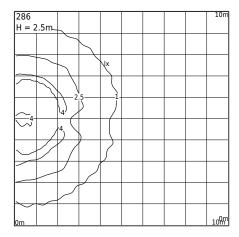
Pobrano z mamadecor.pl

Stockholm 286XX0010 23.07.2021 v.10.2 www.norlys.com









€ EAL	220-240V 50-60Hz IP 54 E27	-
	Type of luminaire	
	Type of lumianire	Wall luminaire.
	Photometric body	Uncovered light.
	Characteristics of the luminaire	Scandinavian de install on corners

Ge Mat Terr Тур Net Box

	5 -	
aracteristics of the luminaire	Scandinavian design, wall-mounted luminaire for general use. Possibility to install on corners of architectural objects.	
eneral information		
iterials	Hot-dip galvanized steel. Powder painted steel. Lens - transparent plastic PMMA. Silicone gasket. EPDM cable gland.	
rminal	Connection terminals: max 2x2,5mm ² . A round wire in the isolation with a diameter of ø710,5mm.	
pe of light source	E27 lamp	
t / gross weight of luminaire	3,58kg / 4,13kg	
x dimensions [cm]	36x21,5x39,5	

Technical data

r commour dutu	
E27 lamp	QA55 / LED A5560
Light source wattage	max 77W / LED 9W
Ta Rated temperature	+25°C
and the second s	

This product contains light source of energy efficiency class A+

Possibility to order luminaire with LED E27 light source type Philips Master LEDbulb 806lm/8,5W/2700K (dimmable).

Accessories sold separately		
153XX0009	Mounting corner.	
159XX0009	Luminaire mounting distance	
46999021	LED E27 lamp.	
Recommended light sources		
Osram LED Parathom Classic / Retrofit 1012<=>75W E27 Philips CorePro LEDbulb 1012<=>75W E27		

Osram ECO PRO Classic 57<=>75W E27	Philips ECO Classic 53<=>75W E27
Philips Master LEDbulb 1012W <=> 75W E27	

Spare parts	
06281002	Lens.
08281001	Gasket.
Files to download	
Photometric LDT files	Photometric IES files
Manual	

Indexes		
Index	Color	RAL
286B	BLACK	9005







