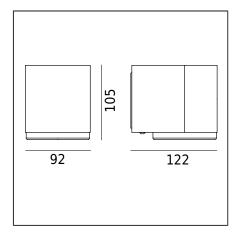
Mandal 1373XX0010 23.07.2021 v.10.2 www.norlys.com

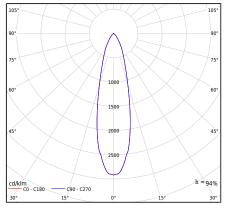


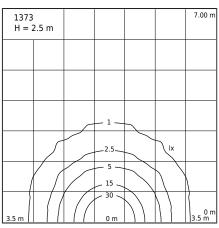












Type of luminaire		
Type of lumianire	Wall luminaire.	
Photometric body	Single-sided, symmetric light facing down.	
Characteristics of the luminaire	Wall-mounted luminaire with modern design. For lighting private areas and public spaces.	

General information		
Materials	Base - galvanized steel. Front - galvanized steel or powder coated galvanized steel. Lens - safety glass, transparent. Silicone gasket.	
Mounting method	Fixing of the luminaire: 2 holes ø4,2mm, spacing 45mm.	
Terminal	Connection terminals: max 3x2,5mm², possibility to connect luminaire in loop max 3x1,5mm². A round wire in the isolation with a diameter of ø710,5mm.	
Type of light source	LED Gu10 lamp, 25D	
Light control	Phase-dimming (TRIAC).	
Net / gross weight of luminaire	0,89kg / 0,97kg	
Box dimensions [cm]	12,5x13x10	

Technical data		
LED GU10 lamp	Philips Master LED ExpertColor 25D 3,9W<=> 35W Gu10	
Light source wattage	3,9W	
Luminaire wattage	3,9W	
Lamp luminous flux	265lm	
Luminaire luminous flux	250lm	
Light source efficiency	67,9lm/W	
Efficiency of the luminaire	64,1lm/W	
Color temperature	2700K	
Colour consistency (McAdam ellipse)	SDCM3	
Colour rendering index CRI	97	
Rated life time L70/B50 at 25°C	40 000h	
Power Factor luminaire	PF 0,8	
Ta Rated temperature	+25°C	

This product contains light source of energy efficiency class A+

Recommended light sources

Osram LED Parathom Advanced / Pro max 4W PAR16 Gu10 Philips Master LED max 4W PAR16 Gu10

Spare parts

46102507 LED Gu10 lamp.

Files to download

Photometric LDT files Photometric IES files Manual BIM ArchiCAD

Indexes		
Index	Color	RAL
1373B	BLACK	9005
1373GA	GALVANIZED	-





